

Let's have a look at the next page...



Can we think of rhyming words for the words at the end of each line?



bright





Now, let's use these to create some rhyming couplets together!

My submarine moved as in slow motion

Towards the bottom of the deep, dark ocean.

The dolphins splashed in the sparkling sea It delighted everyone including me.

You may use a piece of paper to draft ideas

Use your word bursts and today's inspiration to write rhyming couplets with an underwater theme.

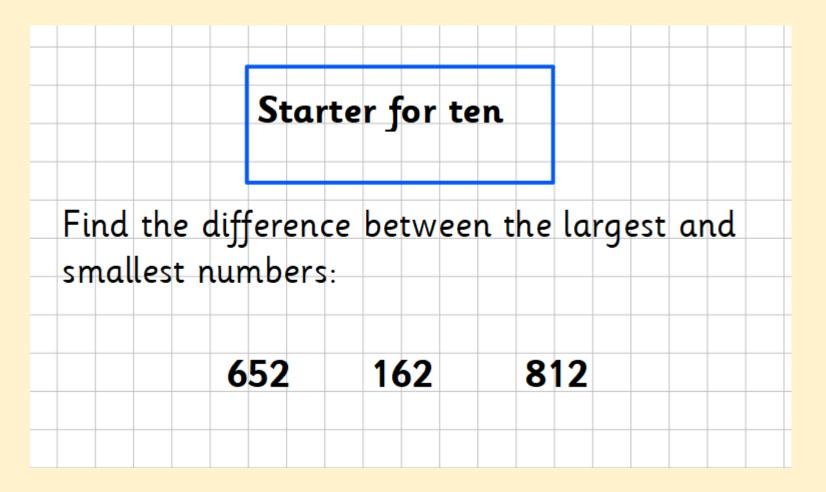
MUST: Make sure that your rhyming words are at the end of the lines.

SHOULD:

Can you link two rhyming couplets together to create a verse?

COULD: Challenge

Can you match the number of syllables in each line?



Spend 10 minutes on timetables rockstars

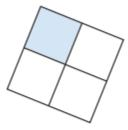
OR chant/write out a timetable you are learning – how fast can you do it?

Watch the videos to support your learning:

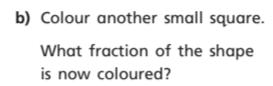
Count in fractions



Dani colours part of this shape.

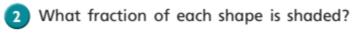


a) What fraction of the shape has Dani coloured?



- c) Colour another small square.

 What fraction of the shape
 is now coloured?
- d) Colour another small square.
 What fraction of the shape is now coloured?















Say the fractions out loud to a partner.

3 Huan is colouring squares to make a sequence.
What fraction of each diagram is coloured?

Count the fractions out loud and continue the sequence.











 $\frac{1}{4}$

 $\frac{2}{4}$







4 Aisha is counting pieces of fruit.

How many strawberries are there altogether?











There are

strawberries.

5 The children in the class would like a whole apple each.

How many whole apples can be made from these quarters?



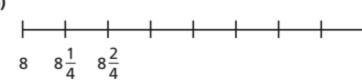
whole apples can be made.

Write the missing fractions.

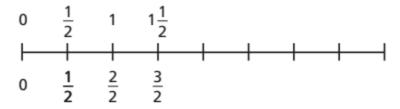
a)

5 5 1/4	5 2/4		
---------	-------	--	--

b)



Complete the number line.



What is the same? What is different?

Ron is counting to 3 in thirds.



Is Ron correct? _____

Use the number line to show how you know this.

Tuesday 29th March 2022

I can explore Viking jobs

What were the different jobs that needed to be done in Viking settlements?

Let's learn!

Viking jobs:





I can explore Viking jobs

Everyday Viking Life

Many Vikings were farmers. They kept animals, such as cows, sheep, chickens and pigs. Women spun wool from sheep to make clothes and milked cows to make cheese. Farmers also grew crops, such as wheat, barley and oats. These could be ground into grain to make flour, bread, ale and porridge, important elements of a Viking diet.

Children didn't go to school but would instead help with the daily farming tasks. They learnt about religion and history through stories and songs.




I can explore Viking jobs

Everyday Viking Life

Other Vikings were craftsmen. They made plates and cups from wood or belts and shoes from leather. Jewellery was made by craftsman from different metals.

An important job in a Viking settlement was the blacksmith. The blacksmith made tools and swords from iron.

Tradesman travelled between Viking settlements selling a variety of goods, such as silk, precious metals and furs.



I can explore Viking jobs.


What might you need to include in a job advertisement?

WE NEED YOU!

Vacancy

for a

Prehistoric Monster Hunter



We are looking for a brave, clever individual who can join our team of hunters.

Hunting is essential for our survival in this wild world.

Beasts roam the land but we need to catch those beasts to keep our families safe and provide food to eat.

You must be strong, good at running, fearless in the face of danger and prepared to work very long days until the job is done.

I can explore Viking jobs. Create your own job advert in a similar style. What job needs to be done in your Viking settlement?