

Let's have a first peek at our new book!





Draw an image of what you imagine lies beneath the waves.

It needs to be very clear and detailed.

Monday 14th March 2022

I can use my imagination to write.



We need to describe in GREAT detail!

Describe your image in great detail.

Also include: What is the animal doing? Where is it?

Use interesting adjectives to describe.

A86 - Use a range of prepositions.

Focus on fabulous sentence openers.

1 4.03.2	2		
I can make equal parts			
	https://vimeo.com/51	0671507	

Make equal parts



Match the part to the whole.















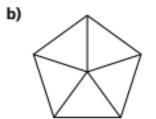




Complete the sentences.



There are equal parts.



There are equal parts.

3 Complete the sentences.

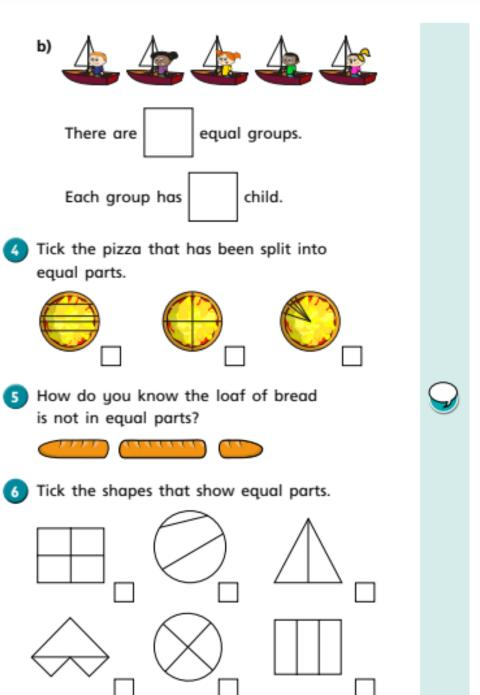
a) 💮





There are equal groups.

Each group has cakes.



- 7 Take 12 counters.
 - a) Show that you can make 2 equal groups.
 - b) Show that you cannot make 5 equal groups.

What other equal groups can you make?



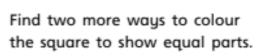
a) Split each shape into 2 equal parts.





 Split each shape into 2 parts that are not equal.



Here is one way to colour the square to show equal parts.

















Monday 14th March 2022 I can explore Viking trade routes.

What have we learnt about the Vikings so far?





Monday 14th March 2022

I can explore Viking trade routes.

Remember, a viking product would usually be decorated using runes

Let's remind oursleves of the rune alphabet:



Monday 14th March 2022

I can explore Viking trade routes.



Design a product to sell to a Viking.

Use the rune alphabet to make your product seem authentic.

Sell your product by describing its best features.

Why should they buy your product?