
#### Monday 7th February 2022



# Year 2 Remote Learning

## Literacy 9:00 - 10:15


The Lonely Giraffe by Peter Blight illustrated by Michael Terry

Let's make a prediction.








Get comfy and ready to read the story of The Lonely Giraffe.






























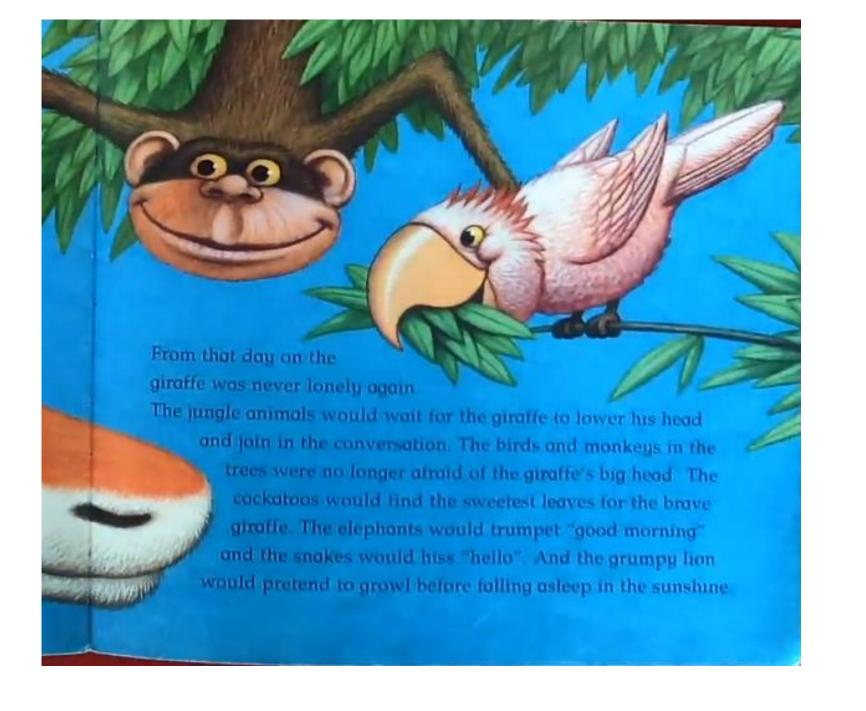


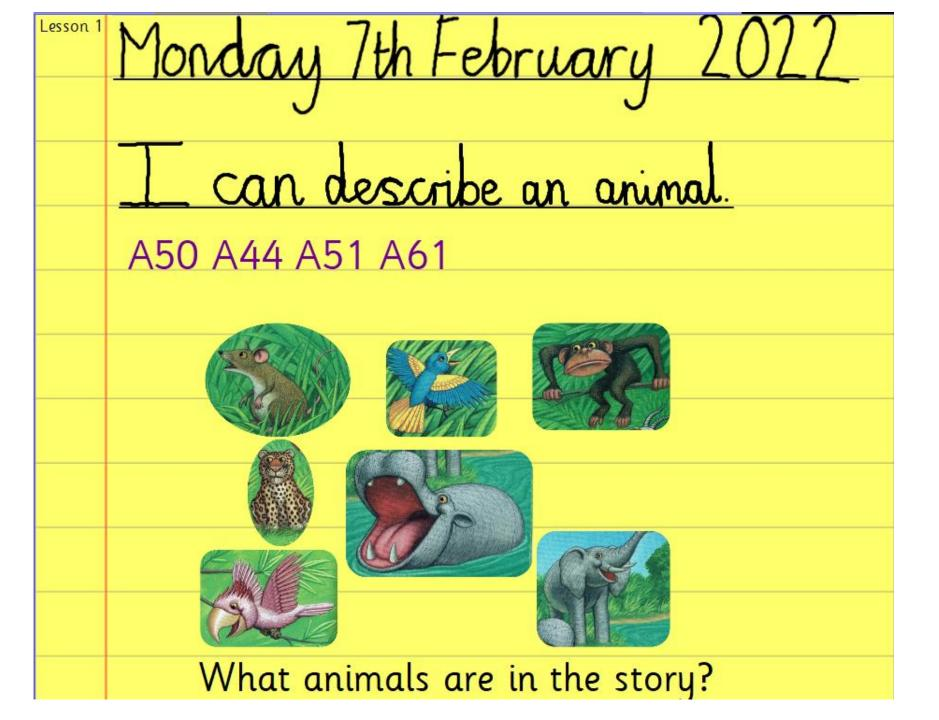


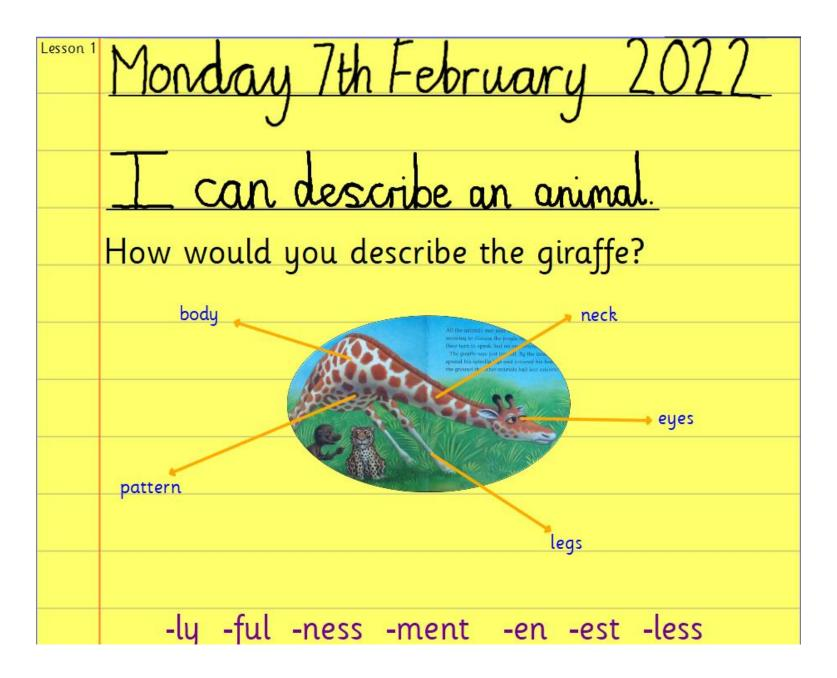












Lesson 1

# Monday 7th February 2022

# L can describe an animal A50 A44 A51 A61

Can you identify the adjectives in these sentence?

The tall, thin giraffe has a strong, long neck that helps him to reach tall into the leafy trees. On his body, there is an orange, patched pattern that covers him from head to toe. Straight legs stretch out from beneath the

-ly -ful -ness -ment -en -est -less

harmless giraffe.

Lesson 1

# Monday 7th February 2022

## I can describe an animal.

Can you identify your adjectives by underlining them?

Write sentences describing some anumals from the story using expanded noun phrases, conjunctions and suffix words.

and but or so

if when that because
















#### Suffix words to use in your sentences.

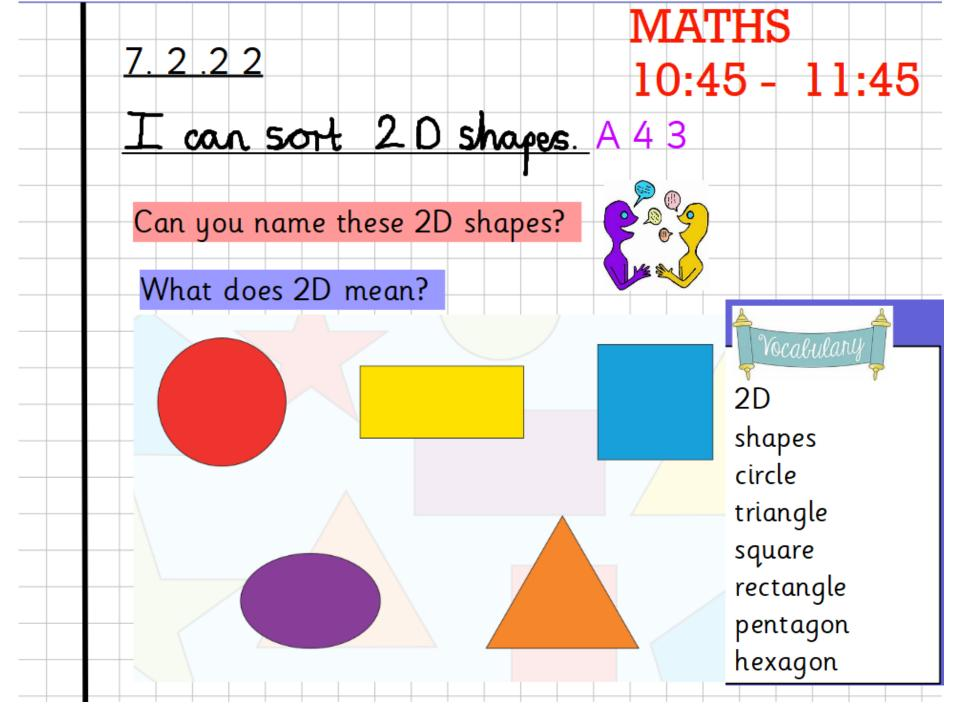
- ly	- ful	- less	- ness	- ment	- en	- est
happily	fearful	fearless	quietness	disappointment	frozen	happiest
joyfully	cheerful	hopeless	kindness	amazement	blacken	saddest
slowly	delightful	helpless	sadness	agreement	darken	loneliest
sadly	wonderful	harmless	wetness	excitement	lighten	fastest
quickly	joyful	worthless	calmness	refreshment	brighten	slowest
calmly	truthful	useless	happiness	enjoyment	whiten	loudest
shyly	helpful	fearless	loneliness		golden	quietest
quietly	forgetful	colourless				spottiest
loudly	wishful					fluffiest
bravely	colourful					bravest
safely	useful					brightest

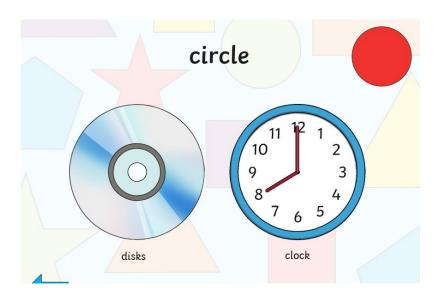
#### Maths

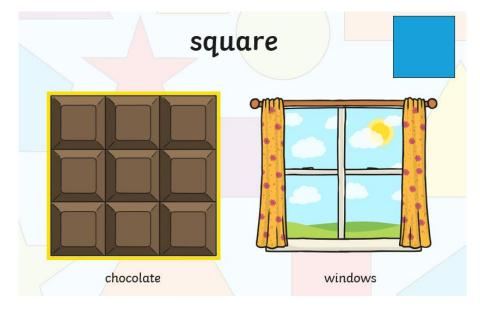
#### 10:45 - 11:45

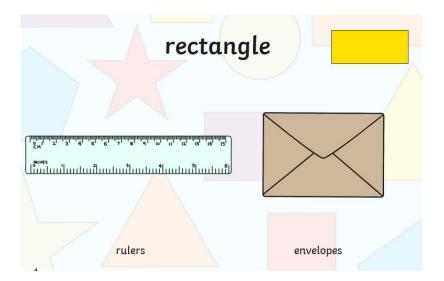


Click on the link below to learn all about 2D shapes.

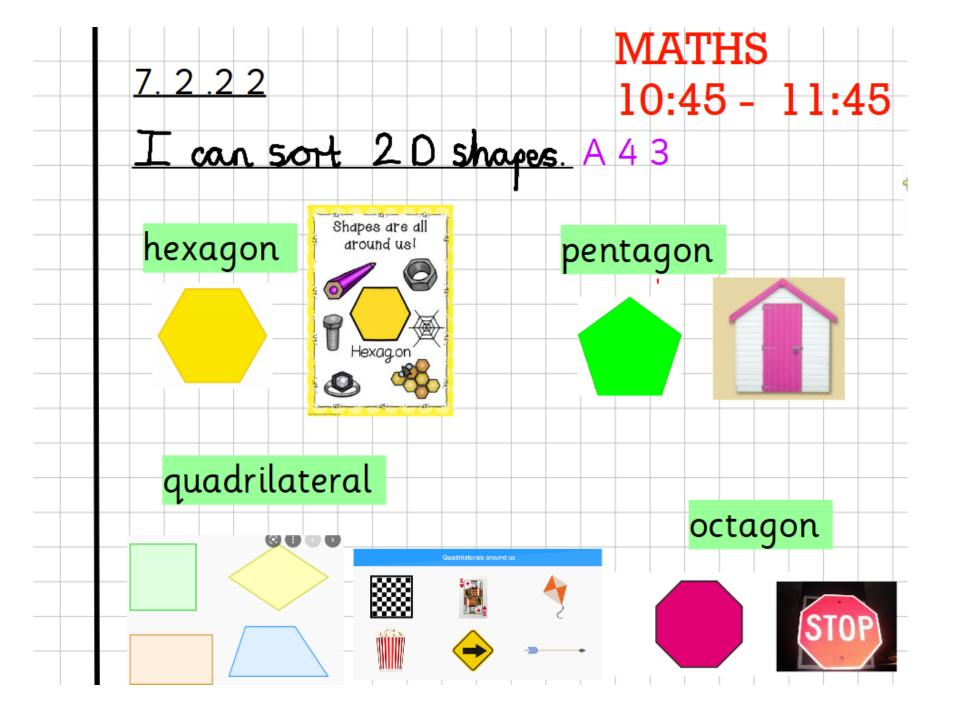


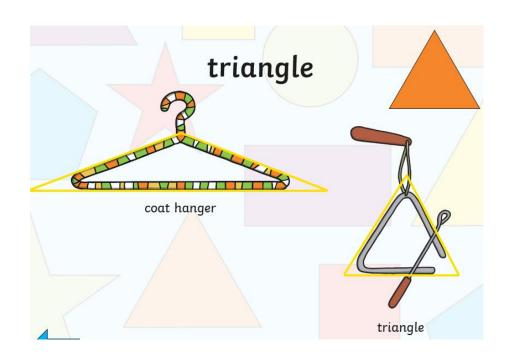












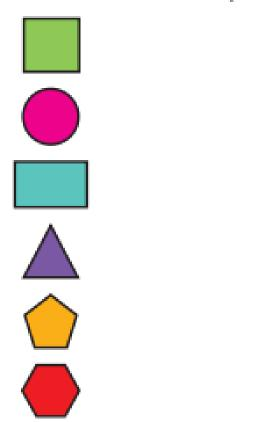


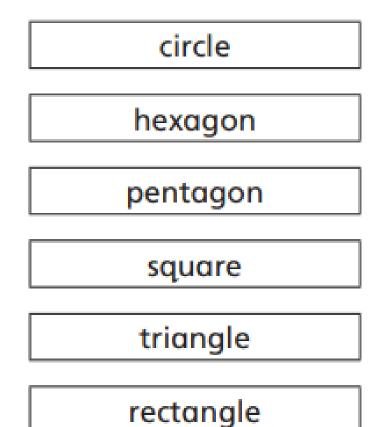
#### Task 1

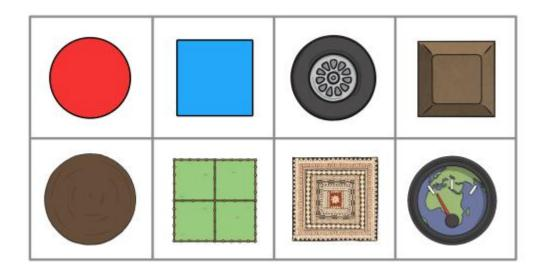
Can you go on a shape hunt around your home. How many 2D shapes can you find?


#### Task 2

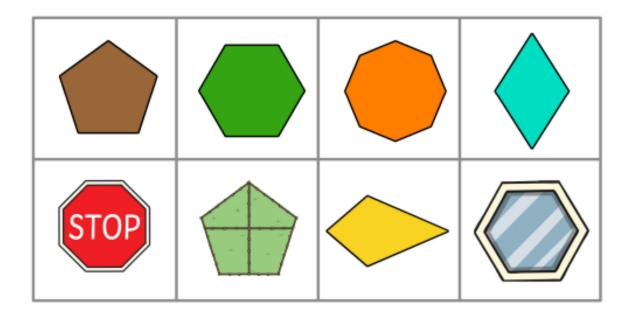
Match the shape to its name.

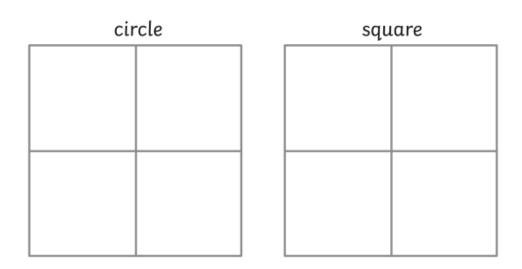


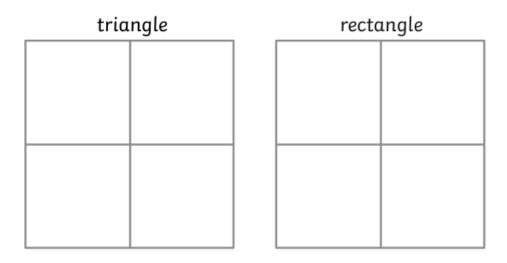


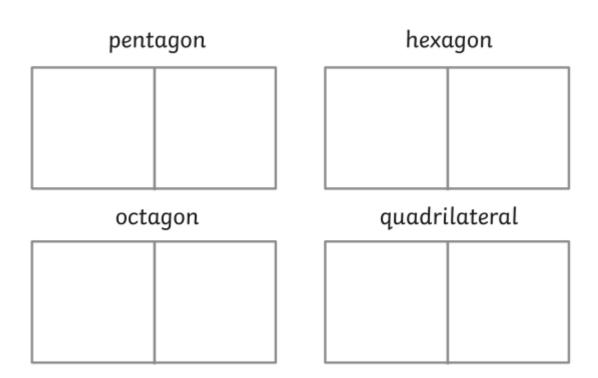












# Handwriting 11:45 – 12:00

# Handwriting Monday 7th February

# Theme 2:00 - 3:00



# I can name animals.



What is an animal?

What do all animals have in common?

What can be different about animals?

#### 7.2.22

# can name animals.

Kangaroo

Here are some Australian animals.












Crocodile





Frog

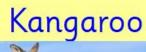


#### 7.2.22

### I can name animals.

Use the link below to reasearch some facts about each animal.









Kookaburra



Crocodile





Frog



https://www.kiddle.co/

#### 7.2.22 I can name animals.









Choose some Australian Animals to draw.

Write some facts about them.







#### 7.2.22

# I can name animals.



#### What is the same and what is different?





#### Think about:

- their features
- what they eat
- where they live
- warm or cold blooded?
- lay eggs or give birth?
- fur, feathers, scales or porous skin?



